Axial Lead Rectifiers

... employing the Schottky Barrier principle in a large area metal-to-silicon power diode. State-of-the-art geometry features epitaxial construction with oxide passivation and metal overlap contact. Ideally suited for use as rectifiers in low-voltage, high-frequency inverters, free wheeling diodes, and polarity protection diodes.

- Extremely Low v_F
- Low Power Loss/High Efficiency
- Highly Stable Oxide Passivated Junction
- · Low Stored Charge, Majority Carrier Conduction

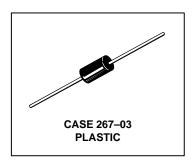
Mechanical Characteristics:

- · Case: Epoxy, Molded
- Weight: 1.1 gram (approximately)
- Finish: All External Surfaces Corrosion Resistant and Terminal Leads are Readily Solderable
- Lead and Mounting Surface Temperature for Soldering Purposes: 220°C Max. for 10 Seconds, 1/16" from case
- Shipped in plastic bags, 5,000 per bag
- Available Tape and Reeled, 1500 per reel, by adding a "RL" suffix to the part number
- · Polarity: Cathode indicated by Polarity Band
- Marking: B350, B360

MBR350 MBR360

MBR360 is a Motorola Preferred Device

SCHOTTKY BARRIER RECTIFIERS 3.0 AMPERES 50, 60 VOLTS



MAXIMUM RATINGS

Rating	Symbol	MBR350	MBR360	Unit
Peak Repetitive Reverse Voltage Working Peak Reverse Voltage DC Blocking Voltage	VRRM VRWM VR	50	60	V
Average Rectified Forward Current, $T_A = 65^{\circ}C$ ($R_{\theta JA} = 28^{\circ}C/W$, P.C. Board Mounting, see Note 3)	lo	3	.0	А
Non–Repetitive Peak Surge Current (2) (Surge applied at rated load conditions, half wave, single phase 60 Hz, T _L = 75°C)	IFSM	8	0	А
Operating and Storage Junction Temperature Range (Reverse Voltage applied)	T _J , T _{stg}	– 65 to	150°C	°C
Peak Operating Junction Temperature (Forward Current applied)	T _{J(pk)}	15	50	°C

THERMAL CHARACTERISTICS

Characteristic		Max	Unit
Thermal Resistance, Junction to Ambient (see Note 3, Mounting Method 3)	$R_{\theta JA}$	28	°C/W

ELECTRICAL CHARACTERISTICS (T_L = 25°C unless otherwise noted) (2)

Characteristic	Symbol	MBR350	MBR360	Unit
Maximum Instantaneous Forward Voltage (1) (i _F = 1.0 Amp) (i _F = 3.0 Amp) (i _F = 9.4 Amp)	VF	0.7	600 740 080	V
Maximum Instantaneous Reverse Current @ Rated dc Voltage (1) $T_L = 25^{\circ}C$ $T_L = 100^{\circ}C$	iR	_	60 0	mA

- (1) Pulse Test: Pulse Width = $300 \mu s$, Duty Cycle = 2.0%.
- (2) Lead Temperature reference is cathode lead 1/32" from case.

Preferred devices are Motorola recommended choices for future use and best overall value.



MBR350 MBR360

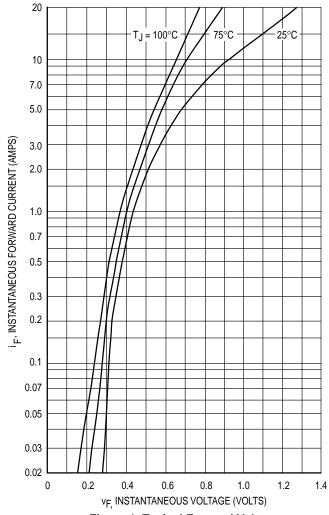


Figure 1. Typical Forward Voltage

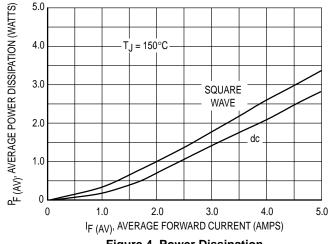


Figure 4. Power Dissipation

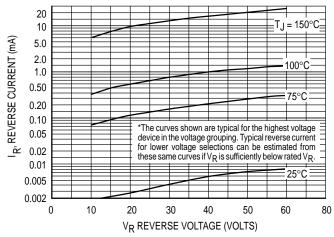


Figure 2. Typical Reverse Current*

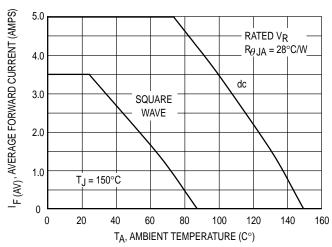


Figure 3. Current Derating Ambient (Mounting method #3 per note 1)

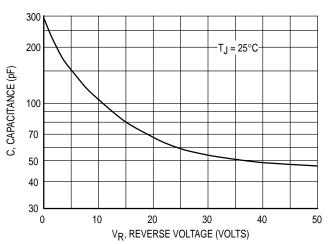


Figure 5. Typical Capacitance

2 Rectifier Device Data

NOTE 1 — MOUNTING DATA

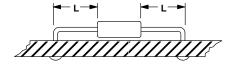
Data shown for thermal resistance junction—to—ambient ($R_{\theta JA}$) for the mountings shown is to be used as typical guideline values for preliminary engineering, or in case the tie point temperature cannot be measured.

TYPICAL VALUES FOR $R_{\theta \mbox{\scriptsize JA}}$ IN STILL AIR

Mounting Lead Length, L (in)					
Method	1/8	1/4	1/2	3/4	$R_{\theta JA}$
1	50	51	53	55	°C/W
2	58	59	61	63	°C/W
3		°C/W			

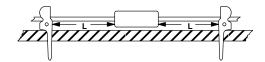
Mounting Method 1

P.C. Board where available copper surface is small.



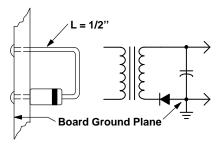
Mounting Method 2

Vector Push-In Terminals T-28



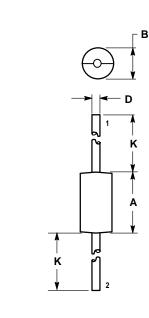
Mounting Method 3

P.C. Board with 2–1/2" X 2–1/2" copper surface.



Rectifier Device Data 3

PACKAGE DIMENSIONS



- DIMENSIONING AND TOLERANCING PER ANSI
- Y14.5M, 1982. 2. CONTROLLING DIMENSION: INCH.

	INC	HES	MILLIMETERS		
DIM	MIN MAX MIN		MIN	MAX	
Α	0.370	0.380	9.40	9.65	
В	0.190	0.210	4.83	5.33	
D	0.048	0.052	1.22	1.32	
K	1.000		25.40		

STYLE 1: PIN 1. CATHODE 2. ANODE

CASE 267-03 ISSUE C

Motorola reserves the right to make changes without further notice to any products herein. Motorola makes no warranty, representation or guarantee regarding the suitability of its products for any particular purpose, nor does Motorola assume any liability arising out of the application or use of any product or circuit, and specifically disclaims any and all liability, including without limitation consequential or incidental damages. "Typical" parameters which may be provided in Motorola data sheets and/or specifications can and do vary in different applications and actual performance may vary over time. All operating parameters, including "Typicals" must be validated for each customer application by customer's technical experts. Motorola does not convey any license under its patent rights nor the rights of others. Motorola products are not designed, intended, or authorized for use as components in systems intended for surgical implant into the body, or other applications intended to support or sustain life, or for any other application in which the failure of the Motorola product could create a situation where personal injury or death may occur. Should Buyer purchase or use Motorola products for any such unintended or unauthorized application, Buyer shall indemnify and hold Motorola and its officers, employees, subsidiaries, affiliates, and distributors harmless against all claims, costs, damages, and expenses, and reasonable attorney fees arising out of, directly or indirectly, any claim of personal injury or death associated with such unintended or unauthorized use, even if such claim alleges that Motorola was negligent regarding the design or manufacture of the part. Motorola and (M) are registered trademarks of Motorola, Inc. Motorola, Inc. is an Equal Opportunity/Affirmative Action Employer.

Mfax is a trademark of Motorola, Inc.

How to reach us:

USA/EUROPE/Locations Not Listed: Motorola Literature Distribution; P.O. Box 5405, Denver, Colorado 80217. 1-303-675-2140 or 1-800-441-2447 JAPAN: Motorola Japan Ltd.; SPD, Strategic Planning Office, 141, 4-32-1 Nishi-Gotanda, Shinagawa-ku, Tokyo, Japan. 81-3-5487-8488

Customer Focus Center: 1-800-521-6274

Mfax™: RMFAX0@email.sps.mot.com - TOUCHTONE 1-602-244-6609 - US & Canada ONLY 1-800-774-1848 Motorola Fax Back System - http://sps.motorola.com/mfax/

ASIA/PACIFIC: Motorola Semiconductors H.K. Ltd.; Silicon Harbour Centre, 2, Dai King Street, Tai Po Industrial Estate, Tai Po, N.T., Hong Kong. 852-26668334

HOME PAGE: http://motorola.com/sps/



MBR350/D